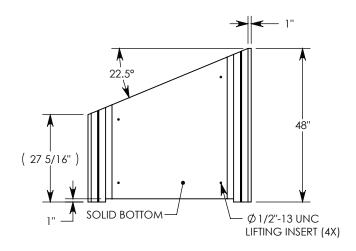
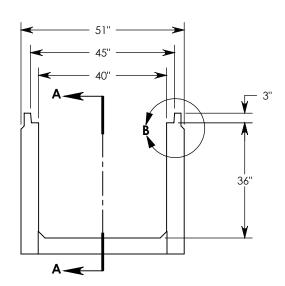
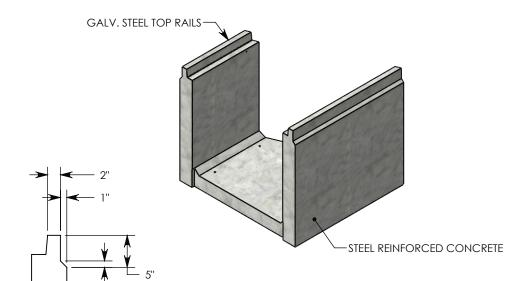
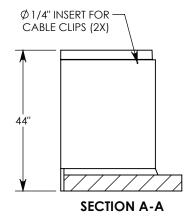
REV. B - SIC - 10/6/2020 - ADDED TOP RAIL REDUCTION FEATURE TO CHANGE TOP RAIL TO 2", WAS 3"; REPLACED RIGHT VIEW WITH SECTION A-A; ADDED DETAIL B







DETAIL B SCALE 1:15



AASHTO H-20 RATED - 32,000 LB. SINGLE AXLE LOAD

DRAWN BY: ROSS LAGER

1/18/2019 **CREATED DATE:** REVISION LEVEL: B SAVED BY: scallahan 10/6/2020 SAVED DATE:

WEIGHT:

MATERIAL:

CONCRETE 2043 LBS.



P.O. BOX 69 ZUMBROTA, MN 55992-0069

DES	CDI	DT	ını	u •
DES	CIL		ıvı	٧.

HEAVY TRAFFIC CHANNEL

DIMENSIONS ARE IN INCHES TOLERANCES: FRACTIONAL: ± 1/8" ANGULAR: ± 2°

CONTACT INFORMATION: EMAIL: INFO@CONCASTINC.COM PHONE: (507) 732-4095 FAX: (507) 732-4094

SHEET 1 OF 1

PART NUMBER:

804036HT3 22.5L