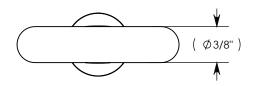
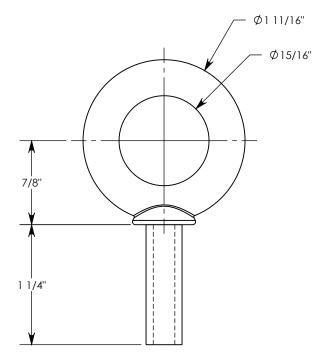
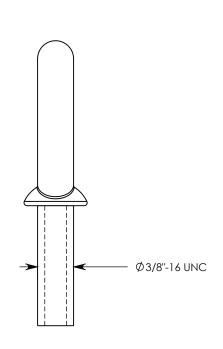
REV. A - JCG - 7/27/2023 - UPDATED WORKING LOAD LIMIT









NOTE: EYE BOLT IS DESIGNED FOR USE WITH THE 8005 SERIES GUIDE POSTS FOR ATTACHING SAFETY CHAIN.

NOTE 2: WORKING LOAD LIMIT: 1,400 LBS

DRAWN BY: **JESSE GUTTING**

CREATED DATE: 6/29/2010 REVISION LEVEL: A
SAVED DATE: 7/27/2023 SAVED BY: jgutting

WEIGHT:

MATERIAL:

0.2 LBS.

ZINC PLATED STEEL



DESCRIPTION:

3/8-16UNC THREADED EYE BOLT

DIMENSIONS ARE IN INCHES
TOLERANCES:
FRACTIONAL: ± 1/8"
ANGULAR: ± 2°

CONTACT INFORMATION: EMAIL: INFO@CONCASTINC.COM PHONE: (507) 732-4095 FAX: (507) 732-4094

SHEET 1 OF 1

PART NUMBER:

9001Z