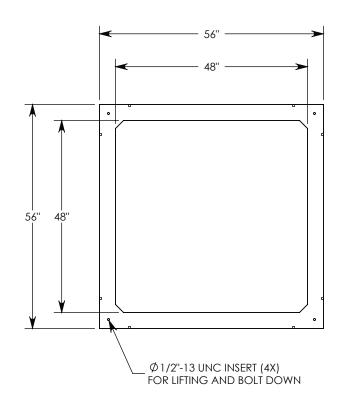
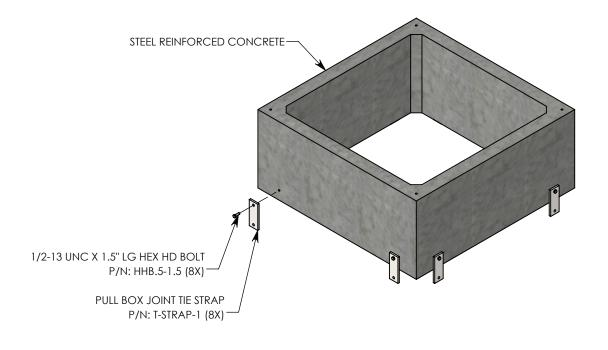

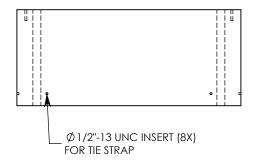
REV. A - RAL - 4/9/2019 - UPDATED MIN AND MAX









NOTE 1: XX CAN BE ANY HEIGHT, IN 1 INCH INCREMENTS, FROM 6" (MIN) TO 67" (MAX) EX: A 24" EXTENSION WOULD BE NAMED PBEX-56-56-24

DRAWN BY: JESSE GUTTING

DATE: 4/9/2019 REVISION LEVEL: 0

WEIGHT: MATERIAL:

~ LBS. CONCRETE



DESCRIPTION:

CONCRETE PULL BOX EXTENSION

DIMENSIONS ARE IN INCHES
TOLERANCES:
FRACTIONAL: ± 1/8"
ANGULAR: ± 2°

CONTACT INFORMATION: EMAIL: INFO@CONCASTINC.COM PHONE: (507) 732-4095 FAX: (507) 732-4094

SHEET 1 OF 1

PART NUMBER:

PBEX-56-56-XX