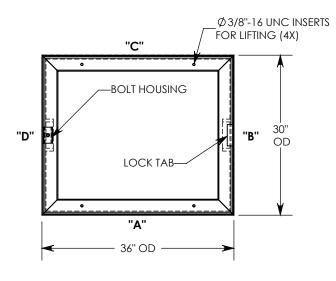
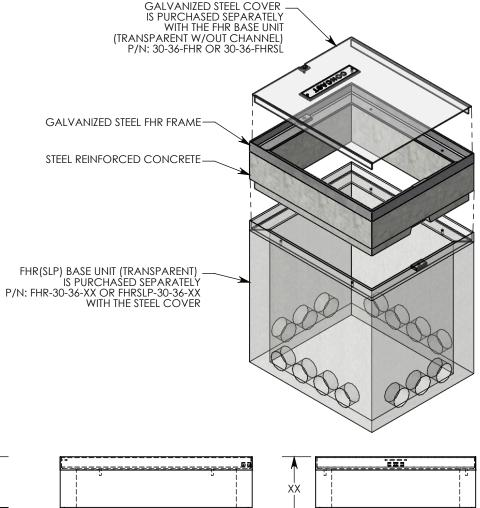
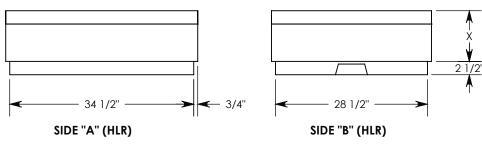
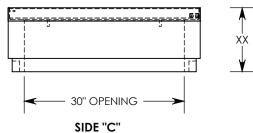
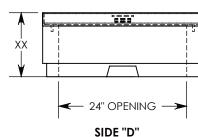
PART NUMBER	"XX" OVERALL HEIGHT	"X" AMOUNT OF EXTENSION	WEIGHT (POUNDS)
FHREX-30-36-12	12"	9.5"	306
FHREX-30-36-18	18"	15.5	483
FHREX-30-36-24	24"	21.5	660
FHREX-30-36-30	30"	27.5	836
FHREX-30-36-36	36"	33.5	1013











H20 RATED - 32,000 LB. PER AXLE LOAD.

## DRAWN BY: ROBIN FLINT

DATE: 4/10/2013 REVISION LEVEL: 0
WEIGHT: MATERIAL:

NOTED MATERIAL:



## DESCRIPTION:

## **HEAVY TRAFFIC HANDHOLE EXTENSION**

DIMENSIONS ARE IN INCHES
TOLERANCES:
FRACTIONAL: ± 1/8"
ANGULAR: ± 2°

CONTACT INFORMATION: EMAIL: INFO@CONCASTINC.COM PHONE: (507) 732-4095 FAX: (507) 732-4094

SHEET 1 OF 1

PART NUMBER:

**FHREX-30-36-XX**