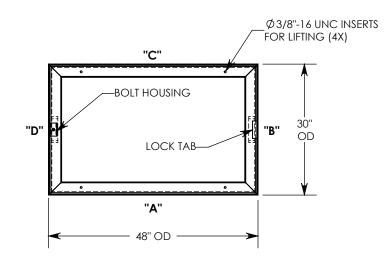
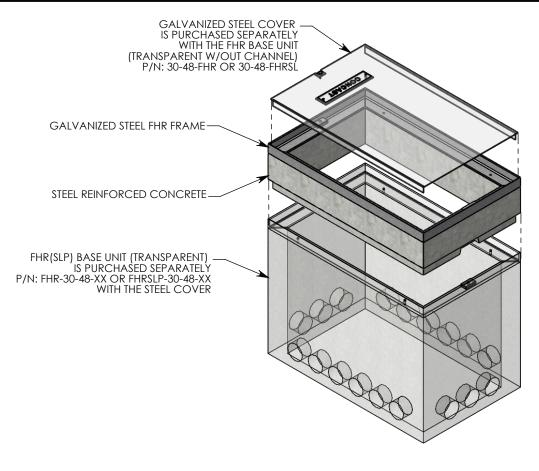
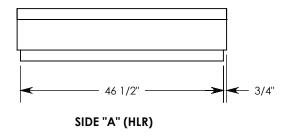
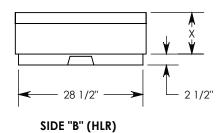
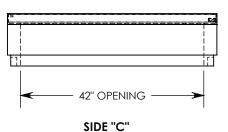
PART NUMBER	"XX" OVERALL HEIGHT	"X" AMOUNT OF EXTENSION	WEIGHT (POUNDS)
FHREX-30-48-12	12"	9.5"	367
FHREX-30-48-18	18"	15.5	580
FHREX-30-48-24	24"	21.5	792
FHREX-30-48-30	30"	27.5	1004
FHREX-30-48-36	36"	33.5	1217

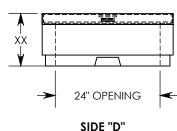












H20 RATED - 32,000 LB. PER AXLE LOAD.

DRAWN BY: ROBIN FLINT

DATE: 4/10/2013 REVISION LEVEL: 0
WEIGHT: MATERIAL:

NOTED NOTED



DESCRIPTION:

HEAVY TRAFFIC HANDHOLE EXTENSION

DIMENSIONS ARE IN INCHES
TOLERANCES:
FRACTIONAL: ± 1/8"
ANGULAR: ± 2°

CONTACT INFORMATION: EMAIL: INFO@CONCASTINC.COM PHONE: (507) 732-4095 FAX: (507) 732-4094

SHEET 1 OF 1

PART NUMBER:

FHREX-30-48-XX